

# Progress toward a Rationally Designed, Chemically Powered Rotary Molecular Motor

T. Ross Kelly,\* Xiaolu Cai, Fehmi Damkaci, Sreeletha B. Panicker, Bin Tu, Simon M. Bushell, Ivan Cornella, Matthew J. Piggott, Richard Salives, Marta Cavero, Yajun Zhao, and Serge Jasmin

Contribution from the E. F. Merkert Chemistry Center, Department of Chemistry, Boston College, Chestnut Hill, Massachusetts 02467

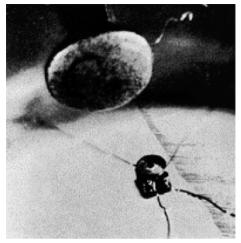
Received August 19, 2006; E-mail: ross.kelly@bc.edu

**Abstract:** Building on prototype 1, which achieves  $120^{\circ}$  of phosgene-powered unidirectional rotation to rotamer 6 (see Figure 5 in the full article), 7 was designed to accomplish repeated unidirectional rotation (see Scheme 7). Compound 7 contains an amino group on each blade of the triptycene and a 4-(dimethylamino)pyridine (DMAP) unit to selectively deliver phosgene (or its equivalent) to the amine in the "firing position". The synthesis of 7 is described: the key constructive steps are a benzyne addition to an anthracene to generate the triptycene, a stilbene photocyclization to construct the helicene, and a Stille coupling to incorporate the DMAP unit. The DMAP unit was shown to regioselectively relay 1,1′-carbonyldiimidazole (but not phosgene) to the proximal amino group, as designed, but rotation of the triptycene does not occur. Extensive attempts to troubleshoot the problem led to the conclusion that the requisite intramolecular urethane formation, as demonstrated in the prototype ( $1 \rightarrow 4$ ), does not occur with 7 (to give 85) or 97 (to give 100). We speculate that either (i) hydrogen bonding between the hydroxypropyl group and functionality present in 7 but absent from 1 or (ii) a Bürgi—Dunitz (or similar) interaction involving the DMAP (see 106) prevents achievement of a conformation conducive to intramolecular urethane formation.

The construction of motors of ever smaller sizes has fascinated scientists for decades. In 1959, the Nobel laureate physicist Richard Feynman posted<sup>1</sup> a \$1000 reward for the first "operating electric motor [that] is only 1/64 inch cube." The reward was collected within a year (see Figure 1). More recently, microfabrication using photolithography techniques has led to motors whose diameters are about that of a human hair (Figure 2).<sup>2</sup>

The motors illustrated in Figures 1 and 2 are rotary motors. Barring major developments in subatomic physics, the ultimate in miniaturized motors, rotary or otherwise, would be molecular-scale motors. Nature<sup>4</sup> has evolved a number of complex molecular systems that function as rotary motors, including F<sub>1</sub>-ATPase (Figure 3)<sup>5</sup> and flagella (Figure 4).<sup>6</sup> Both F<sub>1</sub>-ATPase

- Feynman, R. P. There is plenty of room at the bottom. In *Miniaturization*; Gilbert, H. D., Ed.; Reinhold: New York, 1961; Chapter 16, pp 282–296.
   Howe, R. T.; Muller, R. S.; Gabriel, K. J.; Trimmer, W. S. N. *IEEE*
- (2) Howe, R. T.; Muller, R. S.; Gabriel, K. J.; Trimmer, W. S. N. *IEEE Spectrum* **1990**, 27, 29–35 and cover. See also: Wise, K. D.; Najafi, K. *Science* **1991**, 254, 1335–1342.
- Figure 1: Photo courtesy of the Archives, California Institute of Technology.
   For an overview, see: Berg, J. M.; Tymoczko, J. L.; Stryer, L. Molecular Motors. *Biochemistry*, 6th ed.; W. H. Freeman: New York, 2006; Chapter 34.
- (5) (a) Boyer, P. D. Angew. Chem., Int. Ed. 1998, 37, 2297–2307. (b) Walker, J. E. Angew. Chem., Int. Ed. 1998, 37, 2308–2319. For a review, see: Noji, H. In Molecular Motors; Schliwa, M., Ed.; Wiley-VCH: Weinheim, 2003; pp 141–152.
- (6) Berg, H. C. Annu. Rev. Biochem. 2003, 72, 19-54.
- (6) Beg, III. Hatta. Rev. Blottenia. 2003, 72, 17 34.
  (7) Figure 3: Graphic downloaded with permission from the website www.mech.northwestern.edu/courses/389.S02/intro.html. See also: Wang, H.; Oster, G. Nature 1998, 396, 279–282.
- (8) Figure 4: Graphic reproduced with permission from Berg, J. M.; Tymoczko, J. L.; Stryer, L. *Biochemistry*, 5th ed.; W. H. Freeman: New York, 2002; p 968.



**Figure 1.** Bottom right: William McLellan's creation that collected Feynman's reward of \$1000 for the first "operating electric motor [that] is only 1/64 inch cube." The "scale bar" at the top is the head of a pin. [Reprinted with permission; see ref 3.]

and flagella are chemically powered motors:  $F_1$ -ATPase is driven by hydrolysis of ATP, while flagella are fueled by a proton gradient.

In 1999, we achieved a proof of principle of the first rationally designed, chemically powered rotary molecular motor. <sup>9</sup> In the same year, Koumura, Feringa, and colleagues reported <sup>10</sup> a light-driven rotary molecular motor. In 2005, Feringa and co-workers accomplished <sup>11</sup> a chemically powered rotary molecular motor




Figure 2. An electric motor created by using photolithography possessing a 100 μm diameter rotor. [Photo courtesy of R. S. Muller, University of California, Berkeley. Reprinted with permission; see ref 2.]

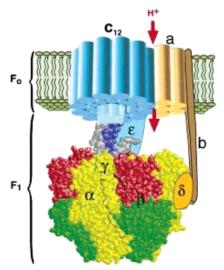


Figure 3. The naturally occurring rotary motor F<sub>1</sub>-ATPase. [Reprinted by permission from Macmillan Publishers Ltd.: Nature, copyright 1998; see

capable of repeated rotation, and Branchaud et al. 12 have reported related findings. A number of other groups<sup>13</sup> have proffered complementary approaches to achieving rotary motion on a molecular scale, and, as numerous recent reviews attest, 14 much work has also been devoted to constructing other molecular devices.

The operation of our prototype is illustrated in Figure 5; the system is fueled by phosgene and accomplishes a unidirectional, 120° clockwise rotation.

(9) (a) Kelly, T. R.; De Silva, H.; Silva, R. A. Nature 1999, 400, 150-152. (b) Kelly, T. R.; Silva, R. A.; De Silva, H.; Jasmin, S.; Zhao, Y. J. Am. Chem. Soc. 2000, 122, 6935—6949. (c) Kelly, T. R. Acc. Chem. Res. 2001, 34, 514—522. (d) Kelly, T. R.; Sestelo, J. P. In Molecular Machines and Motors; Sauvage, J.-P., Ed.; Structure & Bonding 99; Springer-Verlag: Berlin, 2001; pp 19–53.

(10) Koumura, N.; Zijlstra, R. W. J.; van Delden, R. A.; Harada, N.; Feringa,

B. L. Nature 1999, 401, 152–155. For more recent, related work, see: (a) Vicario, J.; Walko, M.; Meetsma, A.; Feringa, B. L. J. Am. Chem. Soc. 2006, 128, 5127–5135. (b) Eelkema, R.; Pollard, M. M.; Vicario, J.; Katsonis, N.; Ramon, B. S.; Bastiaansen, C. W. M.; Broer, D. J.; Feringa, B. L. Nature 2006, 440, 163 and references therein.

(11) van Delden, R. A.; ter Wiel, M. J.; Pollard, M. M.; Vicario, J.; Koumura,

N.; Feringa, B. L. *Nature* **2005**, *437*, 1337–1340. (12) (a) Dahl, B. J.; Branchaud, B. P. *Tetrahedron Lett.* **2004**, *45*, 9599–9602. (b) Lin, Y.; Dahl, B. J.; Branchaud, B. P. Tetrahedron Lett. 2005, 46, 8359-

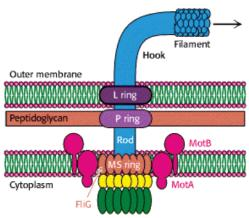


Figure 4. Schematic representation of a flagellum. [Reprinted with permission; see ref 8. Copyright 2002 W. H. Freeman and Co.]

While the demonstration that the prototype behaved as designed was gratifying, much still remained to be addressed. In particular, to advance 1 to a continuously rotating motor, as summarized conceptually in Figure 6, four things need to be achieved:

- (i) an amino group must be incorporated on each blade of the triptycene;
- (ii) a means for selectively delivering phosgene (or its equivalent) to the amine in the "firing position" must be devised;
- (iii) a phosgene-fueled, 120° rotation of the triptycene must be brought about by formation of an intramolecular urethane;
- (iv) the remains of the phosgene must be removed by cleavage of the urethane to allow subsequent repetition of the three preceding steps.

We now report the achievement of the first two objectives: construction of a triaminotriptycene assembly and incorporation of a 4-(dimethylamino)pyridine (DMAP) unit to selectively deliver the phosgene equivalent to the proximal amino group. Those achievements were accomplished with 7 (Figure 7).<sup>15</sup>

(a) Leigh, D. A.; Wong, J. K. Y.; Dehez, F.; Zerbeto, F. Nature 2003, 424, (a) Leigh, D. A., Wolig, S. R. I., Deflez, F., Zerbeto, F. Nature 2003, 424, 174–179. (b) Hernandez, J. V.; Kay, E. R.; Leigh, D. A. Science 2004, 306, 1532–1537. (c) Hawthorne, M. F.; Zink, J. I.; Skelton, J. M.; Bayer, M. J.; Liu, C.; Livshits, E.; Baer, R.; Neuhauser, D. Science 2004, 303, 1849–1851. (d) Magnera, T. F.; Michl, J. Altitudinal Surface-Mounted Molecular Rotors. In Molecular Machines; Kelly, T. R., Ed.; Topics in Molecular Rotors. In *Molecular Machines*; Kelly, 1. R., Ed.; Topics In Current Chemistry 262; Springer: Berlin, 2005; pp 63–97. (e) Fujita, T.; Kuwahara, S.; Harada, N. *Eur. J. Org. Chem.* 2005, 4533–4543. (f) Kuwahara, S.; Fujita, T.; Harada, N. *Eur. J. Org. Chem.* 2005, 4544–4556. (g) Khuong, T.-A. V.; Nunez, J. E.; Godinez, C. E.; Garcia-Garibay, M. A. *Acc. Chem. Res.* 2006, 39, 413–422. (h) Wang, L; Hampel, F.; Gladysz, J. A. *Angew. Chem. Int. Ed.* 2006, 45, 4372–4375. For some addiental case (c) Lumpure H. Mighey V. A. *Chem. Res.* 2008. earlier work, see: (i) Iwamura, H.; Mislow, K. Acc. Chem. Res. 1988, 21, 175–182. (j) Kelly, T. R.; Bowyer, M. C.; Bhaskar, K. V.; Bebbington, 175–182. (j) Kelly, T. R.; Bowyer, M. C.; Bhaskar, K. V.; Bebbington, D.; Garcia, A.; Lang, F.; Kim, M. H.; Jette, M. P. J. Am. Chem. Soc. 1994, 116, 3657–3658. (k) Bedard, T. C.; Moore, J. S. J. Am. Chem. Soc. 1995, 117, 10662–10671. (l) Kelly, T. R.; Sestelo, J. P.; Tellitu, I. J. Org. Chem. 1998, 63, 3655–3665. (m) Joachim, C.; Gimzewski, J. K. In Molecular Machines and Motors; Sauvage, J.-P., Ed.; Structure & Bonding 99; Springer-Verlag: Berlin, 2001; pp 1–18. (n) Raehm, L.; Sauvage, J.-P. In Molecular Machines and Motors; Sauvage, J.-P., Ed.; Structure & Bonding 99; Springer-Verlag: Berlin, 2001; pp 55–78.
(14) (a) Balzani, V.; Credi, A.; Raymo, F. M.; Stoddart, J. F. Angew. Chem., Int. Ed. 2000, 39, 3348–3391. (b) Molecular Machines and Motors; Sauvage, J.-P., Ed.; Structure & Bonding 99; Springer-Verlag: Berlin, 2001. (c) Stoddart, J. F., Guest Ed. Molecular Machines Special Issue. Acc. Chem. Res. 2001, 34, 409–522. (d) Balzani, V.; Venturi, M.; Credi, A. Molecular Devices and Machines: A Journey into the Nanoworld; Wiley-VCH: Weinheim, 2003. (e) Molecular Motors; Schliwa, M., Ed.; Wiley: Weinheim, 2003. (e) Molecular Motors; Schliwa, M., Ed.; Wiley: Weinheim, 2003. (e) Molecular Motors; Schliwa, M., Ed.; Wiley: Weinheim, 2003. (e) Molecular Motors; Schliwa, M., Ed.; Wiley: Weinheim, 2003. (e) Molecular Motors; Schliwa, M., Ed.; Wiley: Weinheim, 2003. (e) Molecular Motors; Schliwa, M., Ed.; Wiley: Weinheim, 2003. (e) Molecular Motors; Schliwa, M., Ed.; Wiley: Weinheim, 2003. (e) Molecular Motors; Schliwa, M., Ed.; Wiley: Weinheim, 2003. (e) Molecular Motors; Schliwa, M., Ed.; Wiley: Weinheim, 2003. (e) Molecular Motors; Schliwa, M., Ed.; Wiley: Weinheim, 2003. (e) Molecular Motors; Schliwa, M., Ed.; Wiley: Weinheim, 2003. (e) Molecular Motors; Schliwa, M., Ed.; Wiley: Weinheim, 2003. (e) Molecular Motors; Schliwa, M., Ed.; Wiley: Weinheim, 2003. (e) Molecular Motors; Schliwa, M., Ed.; Wiley: Weinheim, 2003. (e) Molecular Motors; Schliwa, M., Ed.; Wiley: Weinheim, 2003. (e) Molecular Mot

Weinheim, 2003. (e) *Molecular Motors*; Schliwa, M., Ed.; Wiley: Weinheim, 2003. (f) Molecular Machines; Kelly, T. R., Ed.; Topics in Current Chemistry 262; Springer: Berlin, 2005; pp 1–227. (g) Kottas, G. S.; Clarke, L. I.; Horinek, D.; Michl, J. Chem. Rev. 2005, 105, 1281-1376. (h) Kelly,

T. R. Angew. Chem., Int. Ed. 2005, 44, 4124–4127.

(15) Note: The work on 7 did not lend itself to preliminary communications, so there are no earlier papers.

Figure 5. Sequence of events in the chemically powered rotation of 1 to 6.

$$\begin{array}{c} H_2N \\ H_2N \\ OH \end{array}$$

Figure 6. Schematic for a continually rotating molecular motor involving selective (and repeated) delivery of Cl<sub>2</sub>C=O to the amino group in the "firing" position and cleavage of the urethane only after each 120° of rotation has occurred.

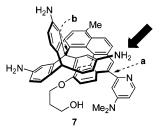


Figure 7. Proposed repeatedly rotating motor.

Model studies with **8** had previously <sup>16</sup> demonstrated that the presence of the DMAP unit in **8** directs monoacylation exclusively to the adjacent amino group. In the case of the non-pyridine control (**9**), a mixture of both possible monoacylation products was obtained.

A DMAP unit was enlisted as a delivery vehicle because DMAP and other 4-(dialkylamino)pyridines are frequently employed as catalysts for the acylation of sterically hindered alcohols and phenols.<sup>17,18</sup> The process usually takes place via the reaction of DMAP with the acylating agent (typically an

acid chloride or anhydride), followed by attack of the nucleophile on the N-acylpyridinium salt. The acylation of amines with acyl chlorides is usually so fast that it does not require the addition of a catalyst. However, it has been documented<sup>19</sup> that the DMAP-catalyzed reaction of *m*-chloroaniline with benzoyl chloride is about 10<sup>6</sup> times faster than the noncatalyzed reaction, suggesting a decidedly higher reactivity of acid chlorides toward DMAP than toward anilines. We thus envisioned<sup>16</sup> that inclusion of a suitably positioned DMAP group in our design of a molecular motor would allow for selective intramolecular delivery of phosgene to only the amino group in the firing position, i.e., the one situated proximate to the DMAP moiety (see bold arrow in Figure 7). The design of 7, i.e., the placement of the DMAP unit, was arrived at using Spartan-based (pBP/ DN\*\*//AM1) molecular modeling.<sup>20</sup> Modeling of **7** shows that once the DMAP unit has reacted with the phosgene, the carbonyl carbon of the resulting acylated species (acylpyridinium ion) is in very close proximity to the nearby aniline for conformations that are close in energy to the ground-state conformation by rotation around bond a and/or low-energy rotation around bond **b** in Figure 7 (on the basis of earlier work, <sup>21</sup> the barrier to full rotation around bond **b** is estimated to be 20-25 kcal/mol).

**Synthesis.** Given the foregoing rationale, the synthesis of **7** was undertaken. The synthesis of **7** was patterned as closely as

(19) Litvinenko, L. M.; Kirichenko, A. I. Dokl. Akad. Nauk SSSR 1967, 176, 97–100; Dokl. Chem. Engl. Transl. 1967, 763–766.

(20) Software used: Spartan, Version 4.0; Wavefunction, Inc.: Irvine, CA, 1999 (for Silicon Graphics computers).

(16) Kelly, T. R.; Cavero, M. Org. Lett. 2002, 4, 2653-2656.

<sup>(17)</sup> For reviews, see: (a) Sheinkman, A. K.; Suminov, S. I.; Kost, A. N. Russ. Chem. Rev. 1973, 42, 642-661. (b) Hassner, A.; Krespki, L. R.; Alexanian, V. Tetrahedron 1978, 34, 2069-2076. (c) Höfle, G.; Steglich, W.; Vorbrüggen, H. Angew. Chem., Int. Ed. Engl. 1978, 17, 569-583. (d) Ragnarsson, U.; Grehn, L. Acc. Chem. Res. 1998, 31, 494-501. (e) Spivey, A.; Maddaford, A.; Redgrave, A. J. Org. Prep. Proced. Int. 2000, 32, 333-365. (f) Murugan, R.; Scriven, E. F. V. Aldrichim. Acta 2003, 36, 21-27. (g) Spivey, A. C.; Arseniyadis, S. Angew. Chem., Int. Ed. 2004, 43, 5436-5441

<sup>(18)</sup> For some recent publications involving DMAP derivatives, see, inter alia:
(a) Vedejs, E.; Chen, X. J. Am. Chem. Soc. 1996, 118, 1809-1810. (b)
Kawabata, T.; Nagato, M.; Takasu, K.; Fuji, K. J. Am. Chem. Soc. 1997, 119, 3169-3170. (c)
Sammakia, T.; Hurley, T. B. J. Org. Chem. 1999, 64, 4652-4664. (d)
Fu, G. C. Acc. Chem. Res. 2000, 33, 412-420. (e)
Spivey, A. C.; Charboneau, P.; Fekner, T.; Hochmuth, D. H.; Maddaford, A.; Madalier-Jugroot, C.; Redgrave, A.; Whitehead, M. A. J. Org. Chem. 2001, 66, 7394-7401. (f)
Cupperly, D.; Gros, P.; Fort, Y. J. Org. Chem. 2002, 67, 238-241. (g)
Xu, S. J.; Held, I.; Kempf, H. M.; Steglich, W.; Zipse, H. Chem. Eur. J. 2005, 11, 4751-4757.
(19) Lityingho, L. M.; Wickelstein, A. V. S. J.

## Scheme 1

NHAC 
$$\frac{N}{R}$$
  $\frac{N}{R}$   $\frac{N}{R}$ 

#### Scheme 2

possible after the synthesis<sup>9,22</sup> of prototype **1** (Scheme 1), with the hope that the fewer deviations from the earlier route (Scheme 1), the better the chances for success. The synthesis of **7** commenced (Scheme 2) with the known preparation<sup>23</sup> of diaminoanthraquinone **22** from commercially available anthrone

(20), and the two amines were acetylated. The anthraquinone unit was then converted<sup>24</sup> to an anthracene (24), which, under carefully controlled conditions, can be brominated to 25 in high yield.<sup>25</sup> The regiochemistry of the bromination is that anticipated on the basis of the reinforcing directing effects of the two

acetamido groups in the electrophilic aromatic substitution. Suzuki coupling<sup>26,27</sup> of bromide 25 with boronic acid 34 provided aldehyde 26. Boronic acid 34, isolated as the trimeric anhydride 34a, was prepared from the known<sup>28</sup> bromotolualdehyde 32 as shown in eq 1.

Because the ensuing benzyne addition proceeds in higher yield if the amide NH's and the aldehyde are protected, those groups were converted to their Boc and dioxolane derivatives, respectively, to give 27 (Scheme 2). Reaction of 27 with 4-nitrobenzyne,<sup>29</sup> prepared by diazotization of the corresponding 5-nitroanthranylic acid, gave an approximately 1:1 regioisomeric mixture of the two triptycenes 28 and 29 in a combined yield of 78%. The two regioisomers could be separated by careful chromatography. Assignment of the regiochemistry to the two benzyne adducts was accomplished after reduction<sup>30</sup> of the nitro group and acetylation of the resulting amine. Partial cleavage of the Boc and acetal groups occurs during this sequence, and it is completed by treatment with trifluoroacetic acid and water. Assigning the structure of the desired regioisomer (30) at that stage was then elementary because the <sup>1</sup>H NMR spectrum of 30 reveals the three-fold symmetry of the triptycene unit. It warrants mention that attempts to go directly from 26 to 30 using 4-acetamidobenzyne (36, from diazotization of 5-acetamidoanthranylic acid) in place of nitrobenzyne 35 failed. Even after a sample of authentic 30 was available (via 29) to help search for 30 in the crude 26 + 36 product, no significant amount of 30 could be detected. It was a surprise to us that the

$$\begin{bmatrix} NO_2 \\ O \end{bmatrix} \begin{bmatrix} NHAC \\ O \end{bmatrix}$$
35 36

nature of a substituent would have such a profound impact on the reactivity of species as inherently reactive as benzynes are.

Wittig reaction between aldehyde 30 and the ylide derived from phosphonium salt 45 gave stilbene 31 as a 10:1 mixture of E/Z isomers. Phosphonium salt 45 was obtained by the sequence summarized in Scheme 3. The known naphthol 41 was prepared by the indicated route developed by Boger.<sup>31</sup> Reaction of the naphthol 41 with triflic anhydride gave triflate **42**. Stille coupling of triflate **42** with DMAP-stannane **47**<sup>16</sup> generated 43. Reduction of the ester in 43 to the benzylic alcohol 44 and reaction of the latter with 2.5 equiv of triphenylphosphine hydrobromide afforded phosphonium salt 45 directly.

With stilbene 31 in hand, we were optimistic that the synthesis of the final target (7) would soon be achieved, because the three remaining tasks (Scheme 4), stilbene photocyclization,<sup>32</sup> hydroxypropyl installation, and acetamide hydrolysis, had strong precedent in the synthesis of the prototype (Scheme 1). Unfortunately, our hopes for a swift conclusion were soon dashed, as we were unable to accomplish the photocyclization. Extremely extensive efforts that examined solvent, temperature, filters, lamps, and pH (to protonate the DMAP), all failed to generate any detectable amount of desired product. Comparison of the unsuccessful photocyclization of 31 to 48 with the previously successful photocyclization of 16 to 17 implicated

<sup>(21)</sup> See ref 9 and (a) Kelly, T. R.; Tellitu, I.; Sestelo, J. P. Angew. Chem., Int. Ed. Engl. 1997, 36, 1866-1868. (b) Kelly, T. R.; Sestelo, J. P.; Tellitu, I. J. Org. Chem. **1998**, 63, 3655–3665. (c) Davis, A. P. Angew. Chem., Int. Ed. **1998**, 37, 909–910.

<sup>(22)</sup> The purpose of the methyl group is to block stilbene photocyclization from occurring on the otherwise less sterically encumbered position para to the triptycene

<sup>(23)</sup> Perry, P. J.; Reszka, A. P.; Wood, A. A.; Read, M. A.; Gowan, S. A.; Dosanjh, H. S.; Trent, J. O.; Jenkins, T. C.; Kelland, L. R.; Neidle, S. J. Med. Chem. **1998**, 41, 4873–4889.

 <sup>(24)</sup> Rogers, M. E.; Averill, B. A. J. Org. Chem. 1986, 51, 3308–3314.
 (25) Kelly, T. R.; Bridger, G. J.; Zhao, C. J. Am. Chem. Soc. 1990, 112, 8024–

<sup>(26) (</sup>a) Miyaura, N.; Yanagi, T.; Suzuki, A. Synth. Commun. 1981, 11, 513-519. (b) Sato, M.; Miyaura, N.; Suzuki, A. *Chem. Lett.* **1989**, 1405–1408. (c) Sasaki, M.; Fuwa, H. *Synlett* **2004**, 1851–1874. (d) Kotha, S.; Lahiri, K.; Kashinath, D. *Tetrahedron* **2002**, 58, 9633–9695

<sup>(27)</sup> Guillier, F.; Nivoliers, F.; Godard, A.; Marsais, F.; Quéguiner, G.; Siddiqui, M. A.; Snieckus, V. J. Org. Chem. 1995, 60, 292

Goodman, J. P.; St. Pyrek, J. J. Heterocycl. Chem. 1993, 30, 1645-1651. Logullo, F. M.; Seitz, A. H.; Friedman, L. *Organic Syntheses*; Wiley & Sons: New York, 1973; Collect. Vol. V, pp 54–59. Makosza, M.; Winiarski, J. *J. Org. Chem.* **1984**, *49*, 1494–1499.

#### Scheme 4

two possible culprits: the presence of a DMAP or the two extra acetamides on the triptycene. A control photolysis experiment with 50, which lacks the DMAP but retains the three acetamides, led to the formation of the desired photoproduct 51 (eq 2), revealing that it was apparently the presence of the DMAP in 31 that was responsible for the difficulty.

Protracted efforts (not detailed here) to identify a functional group that would allow both the photocyclization and the subsequent incorporation of the DMAP were conducted. Substrates that were synthesized and examined are 52-56. Triflate 52 and bromide 53 failed in the photocylization; ethers 54 and 55 underwent the photocyclization adequately (20-25% yield) to 57 and 58 but could not be advanced to 59 (59 appears unexpectedly unstable; attempts to convert 58 to 59 in the presence of a triflating agent (Tf<sub>2</sub>O) in order to trap 59 as 60 failed).

As a last resort, we examined the photocyclization of chlorostilbene **56** to chlorohelicene **61**. Aryl chlorides have historically been inferior partners in palladium-catalyzed cou-

plings, but we hoped that recent advances in the couplings of aryl chlorides, notably due to Fu<sup>33</sup> and Buchwald,<sup>34</sup> might save the day. Chloride **56**, unlike bromide **53** (which suffered rapid decomposition upon photolysis), proved a competent substrate for photocyclization. Consequently, chlorostilbene **62** was prepared (eq 3) as a 10:1 *E/Z* mixture by a Wittig reaction between the ylide derived from phosphonium salt **63** and aldehyde **30**.

The synthesis of **63** is summarized in Scheme 5. The aforementioned unsaturated acid **39** was hydrogenated to **64** over Pd/C. The latter was converted with oxalyl chloride to the corresponding acid chloride **65**, which, without isolation, underwent AlCl<sub>3</sub>-induced intramolecular Friedel—Crafts acylation to give tetralone **66**. Semmler—Wolff rearrangement<sup>35</sup> of the derived oxime **67** then gave naphthylamine **68**, which was converted to chloride **69** through application<sup>36</sup> of a Sandmeyer

#### Scheme 5

NaH, TsCl;  
NaOEt, EtOH  
73%  

$$t$$
-BuONO, 68, X = NH<sub>2</sub> 70  
 $CuCl_2$  69, X = Cl 73%

- (31) Boger, D. L.; McKie, J. A.; Cai, H.; Cacciari, B.; Baraldi, P. G. J. Org. Chem. 1996, 61, 1710–1729.
- (32) For a review, see: Mallory, F. B.; Mallory, C. W. *Org. React.* **1984**, *30*, 1–456
- (33) Littke, A. F.; Schwarz, L.; Fu, G. C. J. Am. Chem. Soc. 2002, 124, 6343–6348.

reaction. A methoxymethyl (MOM)-protected version of the hydroxypropyl side chain was installed by cleavage<sup>37</sup> of the methyl ether and alkylation of the resulting phenol with bromide **70**<sup>38</sup> to give **71**. The ester group in **71** was reduced, and the resulting benzylic alcohol **72** was converted to the bromide **74** by way<sup>39</sup> of unisolated mesylate **73**. Reaction of bromide **74** with triphenylphosphine then gave phosphonium salt **63**.

Scheme 6

As expected (Scheme 6) on the basis of the successful conversion of 56 to 61, photocyclization of 62 afforded helicene 75 (26% yield). But the continuing inferiority of aryl chlorides (compared to aryl bromides) in some demanding palladiumcatalyzed coupling reactions was soon manifested. 40 Model studies with chloromethoxynaphthalene 78 as a surrogate for 75 were promising (Table 1) with DMAP-stannane 47 using Fu's<sup>33</sup> conditions, and with commercially available 2-pyridylzinc bromide using Buchwald's<sup>34</sup> protocol for the Negishi coupling. Unfortunately, despite the very generous assistance of Professors Fu, Buchwald, and others (see Acknowledgments), extension of the model studies to the real system was disappointing. The Negishi coupling of 80 with 75 gave no identifiable 76, an outcome presaged by the difference in yields of the reactions of 78 with 79 and 80. In contrast to the 75% yield of the reaction of 78 and 47 with Fu's catalyst, the yield in the real system (75 + 47  $\rightarrow$  76) plummeted to a single digit. After 4 months of

(36) (a) Doyle, M. P.; Siegfried, B.; Dellaria, J. F. J. Org. Chem. 1977, 42, 2426–2431. (b) Cadogan, J. I.; Roy, D. A. J. Chem. Soc. C 1966, 14, 1249–1250.

- (37) Brooks, P. R.; Wirtz, M. C.; Vetelino, M. G.; Rescek, D. M.; Woodworth, G. F.; Morgan, B. P.; Coe, J. W. *J. Org. Chem.* 1999, *64*, 9719–9721.
  (38) Sato, T.; Kumagawa, T.; Sugimoto, A.; Yamakawa, K. *Bull. Chem. Soc.*
- (38) Sato, T.; Kumagawa, T.; Sugimoto, A.; Yamakawa, K. *Bull. Chem. Soc. Jpn.* **1987**, *60*, 301–310.
- (39) Andrus, M. B.; Hicken, E. J.; Meredith, E. L.; Simmons, B. L.; Cannon, J. F. *Org. Lett.* **2003**, *5*, 3859–3862.
- (40) For a recent review of the Stille reaction, see: Espinet, P.; Echavarren, A. M. Angew. Chem., Int. Ed. 2004, 43, 4704–4734.

Table 1. Yields of Coupling Reactions of Chlorides 78 and 75 with Pyridine Derivatives

		NMe <sub>2</sub>	NMe <sub>2</sub>
	4	7 79	9 80
MeO CI	Me 75	5% 60'	% 28%
75	7	% no detern	

attempted optimization, the yield was only about 7%. Nonetheless, despite extreme limitations in material, we elected to push forward to 7, as shown in Scheme 6, since only two deprotection steps remained; they were in due course reduced to practice.<sup>41</sup>

Notwithstanding the limited quantities of 7 available (during the course of the several months devoted to the following studies, the yield<sup>42</sup> of the Stille coupling of 75 with 47 to give 76 was raised to 16%), it was still possible to evaluate whether 7 functioned as designed. The plan (or at least the desire) was that the sequence of events summarized in Scheme 7 would happen. Specifically, the hope was that the DMAP unit would capture a phosgene molecule to give 81 and pass it to the proximal triptycylamino group, giving 82. If subsequent events proceeded in analogy to Figure 5, then unidirectional rotation would ensue, but in a manner that could be repeated *ad infinitum*.

Addition of phosgene followed by triethylamine to a solution of 7 in CDCl<sub>3</sub> according to the reaction conditions that accomplished the unidirectional rotation of the prototype (Figure 5) instead led to near-instantaneous precipitation of the vast majority of the material. That precipitation was originally attributed to insolubility of amine hydrochloride salts, but the same problem persisted when tetrahydrofuran (THF) was used as solvent. Mass spectrometry (MS) of the crude reaction mixture revealed that it contained virtually no volatiles, even under conditions where amine hydrochloride salts of 7, 85, 86, etc. would be volatilized. The problem was not insolubility, but polymerization, presumably due to intermolecular urea formation. Intermolecular urea formation did not complicate the study of the prototype (Figure 5), although, *a priori*, it loomed as a possible concern.

Dilution of the initial concentration of **7** by a factor of 100 (which should diminish the rate of a bimolecular reaction by a factor of 10 000) and lowering the reaction temperature to -78 °C effectively suppressed polymerization (at least during the

<sup>(35)</sup> For a review, see: (a) Conky, R. T.; Ghosh, S. In *Mechanisms of Molecular Migrations*; Thyagarajan, B. S., Ed.; Interscience: New York, 1971; Vol. 4, pp 197–308. See also: (b) Garst, M. E.; Cox, D. D.; Harper, R. W.; Kemp, D. S. *J. Org. Chem.* 1975, 40, 1169–1170.
(36) (a) Doyle, M. P.; Siegfried, B.; Dellaria, J. F. *J. Org. Chem.* 1977, 42,

<sup>(41)</sup> Strictly speaking, since 7 is chiral, it would be necessary to resolve 7 to have a system capable of truly unidirectional rotation. But since enantiomers in an achiral environment give identical NMR, MS, and IR spectra, carrying out the resolution would not have increased the information generated and, therefore, would not have warranted the investment of effort required to develop a resolution of 7.

<sup>(42)</sup> Yields of palladium-catalyzed couplings are reported to often improve substantially when the couplings are conducted in a microwave reactor [(a) Larhed, M.; Moberg, C.; Hallberg, A. Acc. Chem. Res. 2002, 35, 717–727. (b) Kappe, C. O. Angew. Chem., Int. Ed. 2004, 43, 6250–6284 and references therein]. Due to the paucity of 75, we were not able to extensively study the effect of microwave-promoted reactions, but in our one attempt (a CEM Discovery microwave reactor was utilized), the microwave-promoted reaction gave results inferior to those obtained under optimized non-microwave conditions.

### Scheme 7

initial reaction period). Because of the conditions of high dilution we were forced to employ, MS was used to monitor reaction progress. Operationally, that was accomplished by quenching aliquots of the reaction mixture into methanol and recording the mass spectrum of the resulting mixture. But a new problem surfaced: The mass spectrum showed not only a peak for the expected monomethylurethane 87, but also smaller, although still significant peaks for bi- (88) and triurethanes (89), even

when only 1 equiv of phosgene was used. MS is not able to determine whether the monourethane was derived from **82** (or **83**) or from "phosgenylation" of one of the other two triptycenebased amino groups, or whether the peak represented a mixture of all three possible monourethanes. But the formation of

significant amounts of bi- and triurethanes when only 1 equiv of phosgene was used strongly implied that the DMAP was not performing its intended role of capturing and delivering one—and only one—phosgene molecule. It appeared that the phosgene was too reactive toward the triptycyl amines to give the DMAP time to function as desired.

A less reactive surrogate for phosgene was sought, and 1,1′-carbonyldiimidazole was chosen. Reaction between 7 and 1,1′-carbonyldiimidazole only gives monoacylation (monitored as before by methanol quench/mass spectrometry). As judged by ¹H NMR, the methanol quench led to the clean formation of a single monomethylurethane. That finding suggests that only one of the triptycylamines is being converted to the corresponding imidazolyl urea, but it does not establish which amine is being acylated.

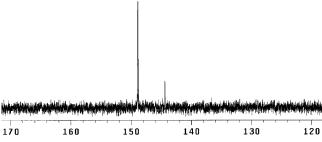
The structure of the methanol-quenched product from monoacylation of 7 with 1,1'-carbonydiimidazole was assigned unambiguously as 90 by careful and extensive 2-D NMR studies on both 90 and 7. The <sup>1</sup>H NMR chemical shift assignments for

the protons in 90 and 7 are given in the Supporting Information. A long-range correlation, between  $H_{\rm a}$  on the helicene and

protons on two blades of the triptycene in both 90 and 7, allowed for the identification of which blade of the triptycene in 90 bore the methyl urethane. It is the one blade that does not exhibit a long-range correlation with H<sub>a</sub>; that one blade corresponds to the blade proximate to the DMAP. Comparison of the chemical shifts in 90 and 7 (see Supporting Information) indicates that it is only in the triptycene blade proximate to the DMAP that there is a significant difference in the <sup>1</sup>H chemical shifts for 90 and 7. We conclude that the strategy of using the DMAP to selectively deliver the 1,1'-carbonyldiimidazole to only one of the three aminotriptycene blades to give 91 has succeeded. All that remains is for 91 to convert, à la eq 4, to isocyanate 83 to trigger (Scheme 7) unidirectional rotation to 86 as in the prototype.

Imidazolyl ureas of primary anilines are reported by Staab<sup>43</sup> to be in equilibrium with the corresponding isocyanates (eq 5). If (i) that equilibrium occurs here and (ii) the **7**-based system behaves in analogy to the prototype (Figure 5), then the sequence of events in Scheme 7 should unfold. But it does not. In the prototype (Figure 5), so-called prebarrier urethane **4** forms so fast upon addition of phosgene and triethylamine to **1** that the formation of isocyanate **2** cannot be detected by <sup>1</sup>H NMR. Rather, **4** is the first detectable intermediate, and it is the rotation of **4** to **5** that is the rate-determining step. But in the present case of **7**, MS of the methanol-quenched reaction mixture shows no significant peak for either **85** or **86** (being isomers, **85** and **86** would give molecular ions of the same mass).

In seeking to troubleshoot the situation, it was essential to identify the entity actually present in solution after the DMAP-achieved delivery of the 1,1'-carbonyldiimidazole to the adjacent aminotriptycene blade. MS indicated that, prior to the methanol quench (to give 90), the molecule had a mass of 760, consistent with isocyanate 83, the isomeric intramolecular urethane 85 (or 86), or possibly 91, which might fragment to 83 in the mass spectrometer. While appropriate infrared spectroscopy measurements might have provided the answer, we enlisted <sup>13</sup>C NMR labeling studies. <sup>13</sup>C-Labeling of the carbonyl carbon of 1,1'-carbonyldiimidazole has been reported. <sup>44</sup> Using commercially available 99% <sup>13</sup>C-labeled phosgene, <sup>13</sup>C-carbonyl labeled 1,1'-



**Figure 8.**  $^{13}\text{C}$  NMR spectrum of the crude product of the reaction between 7 and 99%  $^{13}\text{C}$ -carbonyl-labeled 1,1'-carbonyldiimidazole. The peak at  $\delta$  144 Hz is from excess  $^{13}\text{C}$ -carbonyl-labeled 1,1'-carbonyldiimidazole. The peak at  $\delta$  149 Hz corresponds to  $^{13}\text{C}$ -carbonyl-labeled 91 (see text).

carbonyldiimidazole was prepared and substituted for the 1,1'-carbonyldiimidazole used to prepare 91.

Since the natural abundance of  $^{13}$ C is approximately 1%, the carbonyl-derived  $^{13}$ C-labeled (from 99%  $^{13}$ C-phosgene) peak for the yet-undetermined **83**, **85**, or **91** stands out in the  $^{13}$ C NMR spectrum of the unknown (Figure 8) like a telephone pole in a recently mown hayfield. The chemical shift of the peak ( $\delta$  149 Hz) is substantially downfield of the chemical shift range (ca.  $\delta$  125 Hz) for *N*-aryl isocyanates, but well within the range expected for the carbonyl carbon in **85** and **91**. Heteronuclear multiple bond correlation (HMBC) NMR spectroscopy served to distinguish between **85** and **91** because it shows a strong correlation between the  $^{13}$ C carbonyl carbon and two imidazole hydrogens (and none to a tether methylene), thereby establishing that the species in hand was **91**.

As mentioned above, Staab's documentation of the equilibrium in eq 5 had led us to anticipate a similar equilibrium between imidazole urea 91 and isocyanate 83 plus imidazole (eq 4). But apparently that equilibrium was not being established, because the expected cascade of events (Scheme 7) that would be unleashed upon the formation of 83 did not occur. Attempts to activate the imidazole by protonation<sup>46</sup> by addition of one or several equivalents of methanesulfonic acid, or metal ion<sup>47</sup> (Hg<sup>2+</sup>) coordination [several equivalents of Hg(triflate)<sub>2</sub> were added in case of competing coordination by other nitrogens in 91], did not provoke any reaction. Not surprisingly, attempts to methylate<sup>48</sup> the imidazole with methyl triflate to give 94 led to a complex mixture of products. Efforts to promote the conversion of 91 to 83 by using the phosphazene base known as P<sub>1</sub>-t-Bu-tris(tetramethylene)<sup>49</sup> and the guanidine base 2-tertbutyl-1,1,3,3-tetramethylguanidine<sup>50</sup> also failed. The thermal instability of 91 severely constrained other options: a CDCl<sub>3</sub>

<sup>(43)</sup> Staab, H. A. Angew. Chem., Int. Ed. Engl. 1962, 1, 351–367.
(44) Nelson, V. C. J. Labelled Compd. Radiopharm. 1996, 38, 713–723.

<sup>(45)</sup> Evident from examination of <sup>13</sup>C NMR spectra of *N*-aryl isocyanates, urethanes, and ureas in *The Aldrich Library of <sup>13</sup>C & <sup>1</sup>H FT NMR Spectra*, 1st ed.; Pouchet, C. J., Behnke, J., Eds.; Aldrich Chemical Co., Inc.: Milwaukee, WI, 1993; Vols. 1–3.

<sup>(46) (</sup>a) Staab, H. A.; Wendel, K.; Datta, A. P. Justus Liebigs Ann. Chem. 1966, 694, 78-85. (b) Oakenfull, D. G.; Jencks, W. P. J. Am. Chem. Soc. 1971, 93, 178-188. (c) Oakenfull, D. G.; Salvesen, K.; Jencks, W. P. J. Am. Chem. Soc. 1971, 93, 188-194.

<sup>(47)</sup> Of common metal ions, mercuric ion has the strongest affinity for imidazole [(a) Brooks, P.; Davidson, N. J. Am. Chem. Soc. 1960, 82, 2118–2123.
(b) Smith, R. M.; Martell, A. E. Critical Stability Constants; Plenum Press: New York and London, 1975; Vol. II, pp 144–145, 208]. Ley has used zinc-ion coordination to activate N-acylimidazoles to hydrolysis (Ford, M. J.; Ley, S. V. Synlett 1990, 255–256), but at somewhat elevated temperatures.

<sup>(48)</sup> Ulibarri, U.; Choret, N.; Bigg, D. C. H. *Synthesis* **1996**, 1286–1288.

<sup>(49)</sup> Schwesinger, R.; Hasenfratz, C.; Schlemper, H.; Walz, L.; Peters, E. M.; Peters, K.; von Schnering, H. G. Angew. Chem., Int. Ed. Engl. 1993, 32, 1361–1363. Reagent obtained from Fluka.

<sup>(50)</sup> Barton, D. H. R.; Chen, M.; Jaszberenyi, J. C.; Taylor, D. K. Org. Synth. 1997, 74, 101–107. Reagent obtained from Fluka.

solution of **91** is stable for ca. 3 days at -25 °C but decomposes overnight at room temperature. Attempts to prepare 94 directly by use of Rapoport's<sup>51</sup> 1,1'-carbonylbis(3-methylimidazolium) ditriflate (95) were thwarted because the very reactive 95 behaves toward 7 like the unselective phosgene rather than like 1,1'-carbonyldiimidazole itself. Oxalyldiimidazole (96) was also examined as a possible fuel but failed (as judged by MS, giving monoacylation but no further reaction).

Two explanations for our failure to implement Scheme 7 presented themselves. One possibility was that, despite the seemingly apt precedent of Figure 5 for Scheme 7, there was some unrecognized design flaw that doomed Scheme 7 to failure. The other possibility was that our problems were due to limitations inherent in the fuels examined.

To resolve the question, we sought to re-examine phosgene, the fuel that was successful in powering the prototype (Figure 5), under circumstances where lack of selectivity for monoacylation would not be a problem. The hope was to use a molecule such as 97, where the two anilines we wished to keep uninvolved are removed from the action by acylation. It might be regarded as far-fetched to imagine that 7 could be selectively converted to 97. But in 91, the one aniline we do not seek to protect is already masked. As events unfolded, exploratory experiments involving reaction of in situ-generated 91 with ostensibly 2 equiv of trifluoroacetic anhydride (TFAA, as a solution in CDCl<sub>3</sub>) gave, as established by mass spectrometric monitoring of the reaction, a mixture of mono-, bis-, and tristrifluoroacetyl derivatives of 91. The formation of a tristrifluoroacetate, presumably 98, was an unexpected complication, but perhaps a result of inaccurate measurements of the amount of 7 or TFAA resulting from conducting the exploratory, moisture-sensitive experiment on submilligram amounts of 91 due to the paucity of 7. Fortunately, a simple solution presented itself: use excess TFAA to convert all of 91 to 98.

Trifluoroacetate esters are exceptionally labile to hydrolysis.<sup>52</sup> Evaporation of volatiles from 98 (to remove residual TFAA that might trifluoroacetylate the unmasked aniline NH<sub>2</sub> in 99)

and stirring the crude residue first for 4 h with a mixture of water and CH<sub>2</sub>Cl<sub>2</sub> (which, as evidenced by MS, cleaved the imidazolylurea in 98 to give 99) and then with aqueous THF (which hydrolyzed the sole trifluoroacetyl ester in 99) gave monoamine 97.

With 97 in hand, we now had a species where we could, as with the prototype, use phosgene/triethylamine as fuel. The system thus differs from the prototype by only a single variable: the precise structure of the motor molecule. If our failure to achieve rotation of 7 with 1,1'-carbonyldiimidazole and oxalyldiimidazole was a consequence of a difference in the fuel, then reaction of 97 with phosgene/triethylamine should result in unidirectional rotation (via 100 and 101). On the other hand, if the problem is with the precise structure of the motor molecule, then use of the same fuel (phosgene/triethylamine) as works with the prototype will still not produce rotation.

With the opportunity for achieving a clear-cut answer finally secured, 97 was treated with phosgene/triethylamine exactly as was done with the prototype. Quenching of an aliquot of the reaction mixture into methanol and mass spectrometric examination showed a strong molecular ion peak for monomethylurethane 102, indicating that the reaction of 97 with phosgene to give 103 (and/or 104) was definitely successful. But the mass spectrum showed no peak attributable to intramolecular urethane **100** or **101**. (The mass spectrum of the reaction mixture prior to a methanol quench also showed no peak for 100 or 101, excluding the possibility that the desired intramolecular urethanes were formed initially but then were being cleaved to 97 or 105 in the methanol quench.) In short, despite the seemingly compelling precedent provided by the prototype system (Figure 5), the completely developed versions do not rotate.

Saha, A. K.; Schultz, P.; Rapoport, H. J. Am. Chem. Soc. 1989, 111, 4856-4859. This paper reports a H NMR spectrum for **95** of  $\delta$  8.86 (s, 2H), 7.44 (m, 2H), 7.16 (m, 2H), 4.00 (s, 6H), but the solvent is not explicitly indicated. The general section says that NMR spectra were recorded in CDCl<sub>3</sub> unless otherwise indicated. In our hands, **95** is not sufficiently soluble in CDCl<sub>3</sub> to permit recording of a <sup>1</sup>H NMR spectrum. The <sup>1</sup>H NMR spectrum for **95** in CD<sub>3</sub>CN shows  $\delta$  9.18 (s, 2H), 7.98 (m, 2H), 7.72 (m, 2H), 4.00 (s, 6H), in agreement with a spectrum of 95 in CD<sub>3</sub>CN kindly provided by Dr. S. Sabesan (see: Sabesan, S. Tetrahedron Lett. 1997, 38, 3127 - 3130

<sup>(52)</sup> Cramer, F.; Bär, H. P.; Rhaese, H. J.; Sänger, W.; Scheit, K. H.; Schneider, G.; Tennigkeit, J. Tetrahedron Lett. **1963**, 16, 1039–1042.

We are surprised that the fully elaborated systems **7** and **97**<sup>53</sup> are not successful. It is true that models are only models, but Figure 5 appears to be a compelling model, especially given that the DMAP unit functions as designed. We suggest two explanations for why **7** and **97** do not behave as motors. Perhaps in **7** and **97**, the hydroxypropyl group adopts a conformation different from that in the prototype, possibly due to hydrogenbonding interactions with the DMAP or the added substituents on the other two triptycene blades. Alternatively, rotation around the triptycene/helicene bond in **7** and **97** may be so constrained [perhaps by hydrogen bonding or a Bürgi—Dunitz (or similar) interaction<sup>54</sup> as in **106**] that access to a rotationally excited rotamer (compare **3** in Figure 5) that brings the hydroxyl group on the propyl side chain within reach of the isocyanate is not possible. <sup>55,56</sup>

While we would, of course, have preferred to see Scheme 7 unfold as planned, we still believe we have two significant

(54) Bürgi, H. B.; Dunitz, J. D. Acc. Chem. Res. **1983**, 16, 153–161.

achievements to report: (i) success in the construction of 7, a challenging synthetic target in and of itself, and (ii) the demonstration that the DMAP-based delivery strategy works. We also believe that a relatively easy solution exists for transforming 7 from a near miss to a fully functional, repeatedly rotating, chemically powered molecular motor. But a confluence of circumstances, including the principal investigator's (PI's) decision 4 years ago not to submit new grant applications, the ending of currently funded grants, and the consequent planned gradual winding down of his research program, render it unlikely that further work on this program will be accomplished at Boston College. It has been an exciting time and, as indicated in the lists of coauthors (present and past) and the Acknowledgments, the PI is grateful to many for helping make it happen.

**Acknowledgment.** We are grateful to the National Institutes of Health (grant no. GM56262) for support of this work. We thank Professors Greg Fu<sup>33</sup> (MIT), Steve Buchwald<sup>34</sup> (MIT), John Verkade<sup>57</sup> (Iowa State), and Antonio Echavarren<sup>40</sup> (Institut Català d'Investigació Química, Tarragona, Spain) for exchange of information about palladium-catalyzed couplings, Professors Sally Mallory<sup>32</sup> (U. Penn) and Frank Mallory<sup>32</sup> (Bryn Mawr) for discussions of stilbene photocyclizations, and Dr. Subramaniam Sabesan<sup>51</sup> (Dupont) for information regarding 95. We also thank Dr. Eric L. Elliott for countless mass spectra, and Justin Pine, Meaghan O'Malley, Agata Sajkiewicz, Jack Beierle, Matt Demers, and Agnes Bak for assistance with the preparation of starting materials. Finally, we acknowledge numerous Boston College colleagues (faculty, postdocs, students and staff) for helpful suggestions and assistance, and Dr. John Schwab (NIGMS) for his interest.

**Supporting Information Available:** General experimental procedures, details of preparations/characterizations of all compounds, and copies of <sup>1</sup>H and <sup>13</sup>C NMR spectra. This material is available free of charge via the Internet at http://pubs.acs.org.

## JA066044A

(56) We were unable to establish exactly what 97 is converted to ("X") upon addition of phosgene and triethylamine. Possibilities for X include 103, 104, 106, i, and ii. Use of 99% <sup>13</sup>C-labeled phosgene in place of normal phosgene and <sup>13</sup>C NMR spectroscopy might have distinguished among those possibilities. But X, whatever it is, completely decomposes in less than 30 min at room temperature (see Experimental Section for preparation of 102). Given the very limited quantities of 97 available, it would not have been possible to record a <sup>13</sup>C NMR spectrum of <sup>13</sup>C-labeled X before it decomposed.

(57) Su, W.; Urgaonkar, S.; McLaughlin, P. A.; Verkade, J. G. J. Am. Chem. Soc. 2004, 126, 16433–16439.

<sup>(53)</sup> Had 97 rotated, cleavage of the two relatively labile trifluoroacetamides—which can be achieved with methanol containing triethylamine—and urethane cleavage as with 101 → 105 would also have given a repeatedly rotating molecular motor system, although a somewhat more convoluted one

<sup>(55)</sup> It has been suggested that use of excess phosgene may disrupt the Bürgi— Dunitz interaction, but excess phosgene does not change the outcome. MS indicated that the alcohol is not phosgenylated by excess phosgene under the conditions examined.